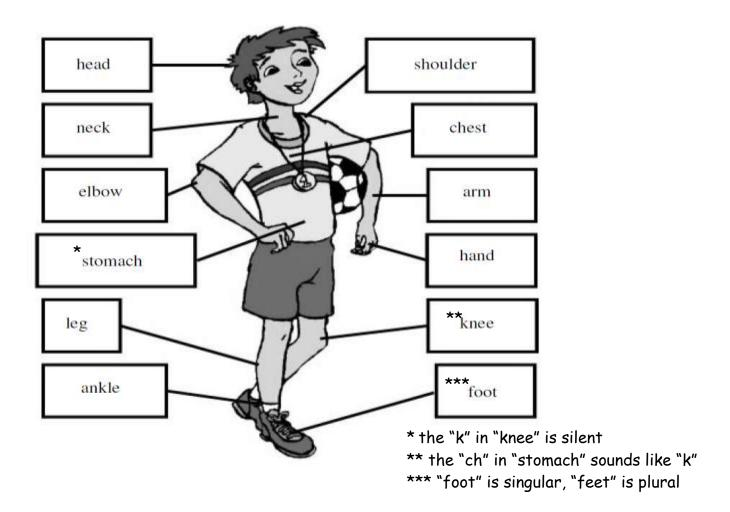
Vocabulary (01) Body (010)

In context:

3-5 minutes

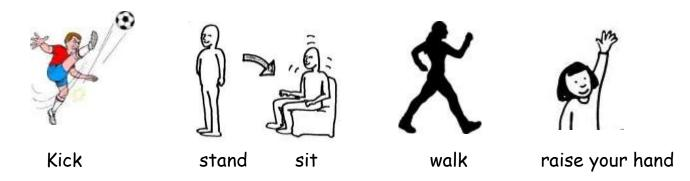
Review the picture below.

There are many different parts of the body. Below the important parts of the body are labeled. Please review the vocabulary.



Vocabulary 3-5 minutes

Review the pictures and phrases below. These are things we do (actions) with our body.



Language Tip 3-5 minutes

We can use the actions of our body in a sentence.

I am kicking.	He/She <i>is kicking.</i>	They/we are kicking.
I am standing.	He/She <i>is standing</i> .	They/we are standing.
I am raising my hand.	He/She <i>is raising her/his hand.</i>	They/we are raising their
hand.		

Talking about our body 5-10 minutes

When we talk about our body we use the phrase "this is my"

Example:

This is my knee.
This is my stomach.
This is my elbow.
This is my arm.

These are my arms. ("These" is used when we talk about both of our "arms")
These are my legs. ("These" is used when we talk about both of our "legs")

ow that we have learned different parts of the body, we can use them in sentences. We use the "have" to talk about our body parts. "One" has the same meaning as "a."

I have one/a neck. I have two legs.
I have one/a head. I have two knees.

Written Practice 5-10 minutes

Write the correct word under the picture.

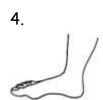
shoulder, stomach, elbow, foot, ankle

1.





3.



Choose the correct word: "a" or "two"

- 1. I have ____ leg(s).
- 2. I have ____ neck(s).
- 3. I have ____ shoulder(s).
- 4. I have ___ stomach(s).
 5. I have ___ knee(s).

Write the action under the picture.

kick, stand, walk, sit, raise your hand



2.



3. .





5.

Read and Say it! 3-5 minutes

Practice the sentences below.

This is my elbow. This is my hand.

This is my chest.

These are my legs.

This is my ankle.

These are my arms.

I am kicking.
She is sitting.
They are walking.
He is standing.

We are raising our hands.

Practice with your teacher 3-5 minutes

1. Do the action given. Have your teacher guess what you are doing. Then, let your teacher do the action, and you guess.

walking sitting standing raising your hand kickin

2. Point to something on your body and let your teacher guess what it is. Then, your teacher will point and you will guess.

For example: What's this? (points to elbow)
This is your elbow.

Quiz

3-5 minutes

Choose the correct word to complete the sentence.

1. ___ is my hand. (these, this)

2. These ____my legs. (is, are)

3. This is my ____. (necks, neck)


4. I have ___ arms. (two, a)

5. I ____ two knees. (haves, have)

6. These are my ______. (shoulder, shoulders)

7. I have ____stomach. (a, two)

Write the action in a sentence. Use " I am..."





3.





Write the name of the body parts.

